

City Council and Elected Officials

John Capoccia	Mayor
Gene Goss	Mayor Pro Tem
Rachelle Arizmendi	Council Member
Denise Delmar	Council Member
John Harabedian	Council Member
Nancy Shollenberger	City Clerk
Richard Mays	City Treasurer


The City Council goals are:

- Achieve water supply stability and independence
- Achieve financial stability and sustainability
- Finalize and implement the General Plan update
- Provide high quality, cost-effective and achievable public services

City of Sierra Madre 232 W, Sierra Madre Blvd. Sierra Madre, CA 91024 (626) 355-7135 The complete budget document is available online at www.cityofsierramadre.com

Citywide Staffing

	FY 2015-2016
Department	Adopted
Citywide Totals	Theoptou
Full-Time Positions	61
Part-time Hours	54,135
TOTAL FTE	* 87.03
Administration	
Full-Time Positions	9
Part-Tim e Hours	3,840
TOTAL FTE	10.85
Community Services	
Full-Time Positions	2
Part-Tim e Hours	3,855
TOTAL FTE	3.85
Fire Department	
Full-Time Positions	4
Part-Tim e Hours	28,200
TOTAL FTE	17.86
Library Services	
Full-Time Positions	4
Part-Time Hours	9,600
TOTAL FTE	8.62
Planning & Community	Preservation
Full-Time Positions	4
Part-Tim e Hours	960
TOTAL FTE	4.46
Police Department	
Full-Time Positions	20
Part-Time Hours	6,720
TOTAL FTE	22.93
Public Works	
Full-Time Positions	18
Part-Time Hours	960
TOTAL FTE	18.46
* Full-time equivalents budge	ted for



CITY OF SIERRA MADRE BUDGET-IN-BRIEF FY 2015-2016

OVERVIEW

On June 23, 2015, the City of Sierra Madre adopted the budget for Fiscal Year 2015-2016. The budget reflects the City Council's vision and goals that were established in May 2015. It incorporates the policy direction of the City Council after community participation on how to meet the challenges of the reduction in the City's General Fund Revenues with increasing costs.

Despite the improving economy, the City faces a significant challenge in the next fiscal year and discussion regarding the City's financial future will continue. The improving economy is not making up for the loss of revenue resulting from the decrease in the City's Utility User Tax rate. Furthermore, the costs of providing service continue to increase.

Budget by Fund

Total revenues, all funds, for FY 2015-2016 are estimated at \$22.1 million and total expenditures, all funds are estimated at \$22.8 million. The "deficits", negative Net Change, reflect the use of carry-overs and restricted reserves that have been earmarked in prior years for specific programs and projects.

	Transfers not included			
Fund	FY 2	015-2016 Adopted		
Revenues:				
General Fund	\$	8,932,754		
Special Revenue Funds		2,160,946		
Internal Service Funds		4,462,794		
Business Fund		273,720		
Sewer Fund		886,100		
Water Fund		4,857,160		
Successor Agency		504,770		
Total Revenues	\$	22,078,244		
Expenditures:				
General Fund	\$	8,286,216		
Special Revenue Funds		3,152,953		
Internal Service Funds		4,079,752		
Business Fund		251,564		
Sewer		1,077,222		
Water		5,422,195		
Successor Agency		494,040		
Total Expenditures	\$	22,763,942		
Net Change	\$	(685,698)		

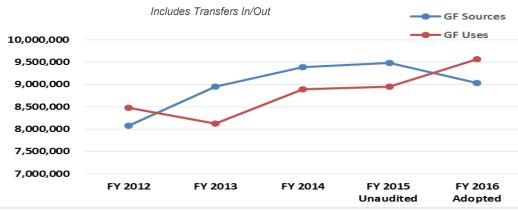
	In	cludes Transfers	
Property Taxes	\$	5,224,430	
Utility User Taxes		1,996,000	Oth
Franchise Fees		355,928	
Sales Taxes		318,958	Fran
Other Taxes		200,000	Fe
Business Licenses		267,595	
Charges for Services		173,669	
Other Revenues		396,174	
Transfers In		100,000	
Total GF Revenues	\$	9,032,754	

General Fund expenditures

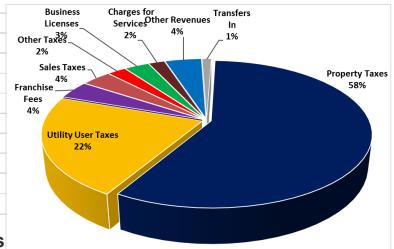
Includes Transfers

Administrative Services	\$ 1,542,546	16%	
Community Services	153,395	1%	
Elected and Appointed	386,710	4%	
Fire	1,753,720	18%	
Library	757,632	8%	
Police	3,887,798	41%	
Public Works	538,203	6%	
Planning & Preservation	542,277	6%	
Total GF Expenditures	\$ 9,562,281	100%	
Net Change in Fund Balance	\$ (529,527)		

General Fund Sources vs Uses



General Fund Revenues



Did You Know?

- Property Tax is the City's largest source of General Fund revenue.
- Only 21% of property tax collection goes to the City.
- Utility Users Tax (UUT) is the City's second largest General Fund revenue source.